UK Income Bond Fund

INSTITUTIONAL CLASS ACCUMULATION AND INCOME SHARES

Fund Description

The UK Income Bond Fund targets a consistent annual distribution yield achieved via an actively managed portfolio of predominantly sterling–denominated, investment grade bonds with an average duration of one to eight years. The fund targets higher coupon securities that generate income for the portfolio. The fund will allocate a minimum of 50% to Investment Grade securities, and a maximum of 25% to Emerging Market securities and a maximum of 30% non-sterling currency exposure.

Potential Investor Benefits

The fund offers an actively managed and diversified strategy with a primary goal of income generation, and a secondary goal of capital appreciation over a full market cycle.

Potential Fund Advantage

The fund's diversified strategy and extensive fixed income opportunity set can offer significant potential for investors seeking consistent income and outperformance.

Risk and Reward profile

Credit and Default Risk: A decline in the financial health of an issuer of a fixed income security can lead to an inability or unwillingness to repay a loan or meet a contractual obligation. This could cause the value of its bonds to fall or become worthless. Funds with high exposures to non-investment grade securities have a higher exposure to this risk. Currency Risk: Changes in exchange rates may cause the value of investments to decrease or increase. Derivatives and Counterparty Risk: The use of certain derivatives could result in the fund having a greater or more volatile exposure to the underlying assets and an increased exposure to counterparty risk. This may expose the fund to larger gains or losses associated with market movements or in relation to a trade counterparty being unable to meet its obligations. Emerging Markets Risk: Emerging markets, and especially frontier markets, generally carry greater political, legal, counterparty and operational risk. Investments in these markets may expose the fund to larger gains or losses. Liquidity Risk: Difficult market conditions could result in certain securities becoming hard to sell at a desired time and price. Interest Rate Risk: Changes in interest rates will usually result in the values of bond and other debt instruments moving in the opposite direction (e.g. a rise in interest rates likely leads to fall in bond prices). Mortgage Related and Other Asset Backed Securities Risks: Mortgage or asset backed securities are subject to similar risks as other fixed income securities, and may also be subject to prepayment risk and higher levels of credit and liquidity risk.

ΡΙΜΟΟ

Marketing Communication



Key Facts

	Accumulation	Income				
Bloomberg Ticker	PUIBIAG	PUIBIIG				
ISIN	IE00B3RPBL66	IE00B3SXSL82				
Sedol	B45V599	B3SXSL8				
CUSIP	G7113X141	G7113X158				
Valoren	12480438	12480433				
WKN	A1H7M8	A1H7M6				
Inception Date	2/23/2011	2/23/2011				
Distribution	-	monthly				
Unified Management Fee	0.49% p.a.	0.49% p.a.				
Fund Type	UC	ITS				
Portfolio Manager	Alfred Murata, Regina Borromeo, Charle Watford					
Total Net Assets	52.5 (GBP in Millions)					
Fund Base Currency	GBP					
Share Class Currency	G	BP				

. ...

MANAGER

Pacific Investment Management Company LLC

INVESTMENT ADVISOR

PIMCO Europe Ltd

For questions regarding the PIMCO Select Funds plc, please call +44 (0) 20 3640 1552. Retail investors should contact their Financial intermediary.

UK INCOME BOND FUND

Past performance does not predict future results.

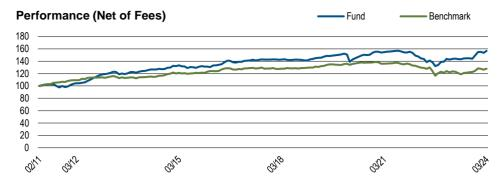


Chart shows performance from the first month-end, rebased to 100, for the oldest share class.

PIMC

Fund Statistics

Effective Duration (yrs)	4.81
Benchmark Duration (yrs)	3.97
Current Yield (%)⊕	5.49
Estimated Yield to Maturity (%) \oplus	5.97
Annualised Distribution Yield (%) [†]	4.97
Average Coupon (%)	5.25
Effective Maturity (yrs)	5.13

Past performance does not predict future results.

Source: PIMCO

Performance (Net of Fees)	1 Mo.	3 Mos.	6 Mos.	1 Yr.	3 Yrs.	5 Yrs.	10 Yrs.	SI
Institutional, Acc (%)	1.95	1.16	8.27	8.95	0.45	1.57	2.34	3.51
Institutional, Inc (%)	1.85	1.14	8.19	8.89	0.42	1.55	2.33	3.50
Benchmark (%)	1.23	-0.33	4.72	3.60	-2.02	-0.53	1.15	_

Past Performance is not a guarantee or reliable indicator of future results and no guarantee is being made that similar returns will be achieved in the future.

Past performance does not predict future results.

Performance (Net of Fees)	Mar'2019-Mar'2020	Mar'2020-Mar'2021	Mar'2021-Mar'2022	Mar'2022-Mar'2023	Mar'2023-Mar'2024
Institutional, Acc (%)	-3.99	11.11	-4.52	-2.57	8.95
Institutional, Inc (%)	-4.03	11.14	-4.50	-2.61	8.89
Benchmark (%)	2.00	1.50	-3.69	-5.73	3.60

The following information is additional to, and should be read only in conjunction with, the calendar year performance data presented below

Past performance does not predict future results.											
Calendar Year (Net of Fees)	2014	2015	2016	2017	2018	2019	2020	2021	2022	2023	YTD
Institutional, Acc (%)	6.90	1.08	6.00	2.80	-1.32	7.07	2.77	0.06	-10.27	11.09	1.16
Institutional, Inc (%)	6.84	1.04	6.05	2.85	-1.41	7.18	2.65	0.11	-10.25	11.04	1.14
Benchmark (%)	6.56	1.00	5.23	1.29	0.25	3.58	3.66	-2.60	-10.20	5.66	-0.33

Current MIFID legislation prevents us from reporting performance data for funds with less than a 12 month track record.

The benchmark is the Bloomberg Sterling Aggregate 1-10yr bond index

All periods longer than one year are annualised. SI is the performance since inception.

ABOUT THE BENCHMARK

The fund is considered to be actively managed in reference to the below benchmark as further outlined in the prospectus and key investor information document / key information document.

The Bloomberg Sterling Aggregate 1-10yr bond index represents the Sterling Aggregate 1-10yr component of the Bloomberg Pan-European Aggregate index. The Pan-European Aggregate Index covers eligible investment grade securities from the entire European continent. The primary component is the Euro-Aggregate Index. In addition, the Pan-European Aggregate Index includes eligible securities denominated in British pounds (GBP), Swedish krona (SEK), Danish krone (DKK), Norwegian krone (NOK), Czech koruna (CZK), Hungarian forint (HUF), Polish zloty (PLN), Slovenian tolar (SIT), and Slovakian koruna (SKK). Apart from the currency constraint, the inclusion rules for the Pan-European Index are identical to those of the Euro-Aggregate Index. A local currency Swiss franc index is also available but does not contribute to the overall Pan European Index. It is not possible to invest directly in an unmanaged index.

Unless otherwise stated in the prospectus or in the relevant key investor information document/ key information document, the Fund is not managed against a particular benchmark or index, and any reference to a particular benchmark or index in this factsheet is made solely for risk or performance comparison purposes.[∓]

UK INCOME BOND FUND

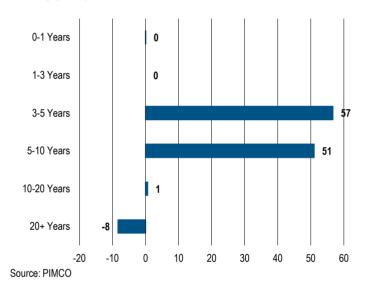
ΡΙΜΟΟ

Top 10 Holdings (%MV)*

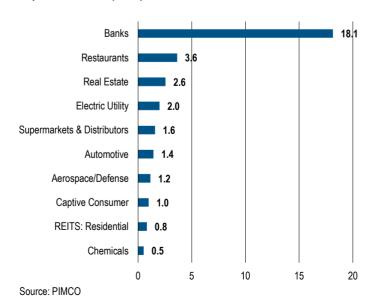
FNMA TBA 6.0% FEB 30YR	22.2
FNMA TBA 5.5% FEB 30YR	15.4
FNMA TBA 5.0% FEB 30YR	9.5
FNMA TBA 6.5% FEB 30YR	3.6
G CITY EUROPE LTD SR UNSEC REGS	2.1
GLOBALWORTH SR REGS *EXCHANGE & CONSENT*	1.5
HSBC HOLDINGS PLC SR UNSEC SOFR	1.5
GREENE KING FINANCE PLC	1.4
MORRISONS TL B 1L	1.4
BPCE SA SR NON PRF 144A SOFR *Top 10 holdings as of 31/12/2023, excluding derivatives.	1.2

Source: PIMCO

Maturity (%MV)



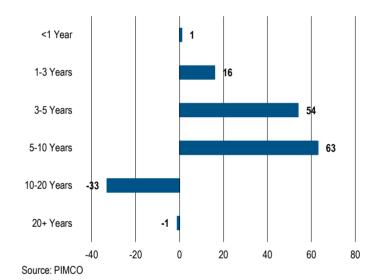
Top 10 Industries (%MV)



Sector Allocation (%MV) Government Bonds 0 Government Related... 45 Government Other 1 Inflation Linked 0 Securitized 61 Covered Bonds and... 0 Investment Grade... 24 High Yield Credit 12 EM External 2 EM Local 6 $Other\Delta$ 0 Net Short Duration... -51

Duration (%DWE)

Source: PIMCO



-20

-40

-60

0

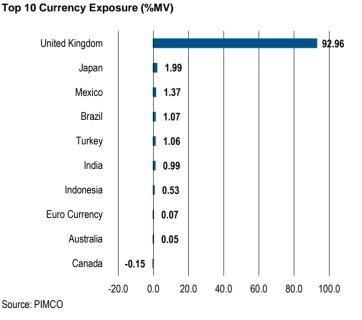
20

40

80

60

Ton 40 Cumonou Function (0



3 of 4

pimco.com

PIMC ()

[®]PIMCO calculates a Fund's Estimated Yield to Maturity by averaging the yield to maturity of each security held in the Fund on a market weighted basis. PIMCO sources each security's yield to maturity from PIMCO's Portfolio Analytics database. When not available in PIMCO's Portfolio Analytics database, PIMCO sources the security's yield to maturity from Bloomberg. When not available in either database, PIMCO will assign a yield to maturity for that security from a PIMCO's Portfolio Analytics database. PIMCO markes no representation as to the accuracy of the data for the purposes of calculating the Estimated Yield to Maturity. The Estimated Yield to Maturity is provided for illustrative purposes only and should not be relied upon as a primary basis for an investment decision and should not be interpreted as a guarantee or prediction of future performance of the Fund or the likely returns of any investment. TAnnualised Distribution Yield is as of last month ending 03/31/2024. Where permitted by the investment guidelines stated in the portfolios offering documents, "other" may include exposure to, convertibles, preferred, common stock, equity-related securities, and Yankee bonds. "Net Other Short Duration Instruments includes securities and derivatives offsets. With respect to certain categories of short duration securities, the Adviser reserves the discrete receivables, net unsettled trades, broker money, short duration derivatives and derivatives offsets. With respect to certain categories of short duration securities, the Adviser reserves the discrete not envestives. Such offsets may be taken at the notional value of the derivative position.

Marketing Communication: This is a marketing communication. This is not a contractually binding document and its issuance is not mandated under any law or regulation of the European Union or the United Kingdom. This marketing communication does not include sufficient detail to enable the recipient to make an informed investment decision. Please refer to the Prospectus of the UCITS and to the KIID/KID before making any final investment decisions.

For professional use only: The services and products described in this communication are only available to professional clients as defined in the MiFiD II Directive 2014/65/EU Annex II Handbook and its implementation of local rules and as defined in the Financial Conduct Authoritys Handbook. This communication is not a public offer and individual investors should not rely on this document. Opinion and estimates offered constitute our judgment and are subject to change without notice, as are statements of financial market trends, which are based on current market conditions. We believe the information provided here is reliable, but do not warrant its accuracy or completeness.

RSMR Rating: A rating is not a recommendation to buy, sell or hold a fund. Past performance is not an indicator of future results.

Additional Information/Documentation: A Prospectus is available for PIMCO Funds and UCITS Key Investor Information Documents (KIIDs) (for UK investors) and Packaged retail and insurance-based investment products (PRIIPS) key information document (KIDs) are available for each share class of each the sub-funds of the Company. The Company's Prospectus can be obtained from www.fundinfo.com and is available in English, French, German, Italian, Portuguese and Spanish. The KIIDs and KIDs can be obtained from www.fundinfo.com and are available in one of the official languages of each of the EU Member States into which each sub-fund has been notified for marketing under the Directive 2009/65/EC (the UCITS Directive). In addition, a summary of investor rights is available from www.function co.com. The summary is available in English. The sub-funds of the Company are currently notified for marketing into a number of EU Member States under the UCITS Directive. PIMCO Global Advisors (Ireland) Limited can terminate such notifications for any share class and/or sub-fund of the Company at any time using the process contained in Article 93a of the UCITS Directive.

PERFORMANCE AND FEES

PERFORMANCE AND FEES Past performance is not a guarantee or a reliable indicator of future results. The "gross of fees" performance figures, if included, are presented before management fees and custodial fees, but do reflect commissions, other expenses and reinvestment of earnings. The "net of fees" performance figures reflect the deduction of ongoing charges. All periods longer than one year are annualized. Investments made by a Fund and the results achieved by a Fund are not expected to be the same as those made by any other PIMCO-advised Fund, including those with a similar name, investment objective or policies. A new or smaller Fund's performance may not represent how the Fund is expected to or may perform in the long-term. New Funds have limited operating histories for investors to evaluate and new and smaller Funds may not attract sufficient assets to achieve investment and trading efficiencies. A Fund may be forced to sell a comparatively large portion of its portfolio to meet significant shareholder redemptions for cash, or hold a comparatively large portion of its portfolio in cash due to significant share purchases for cash, in each case when the Fund otherwise would not seek to do so, which may adversely affect performance.

PIMCO SELECT FUNDS - PIMCO Select Funds plc is an umbrella type open-ended investment company with variable capital and with segregated liability between Funds incorporated with limited liability under the laws of Ireland with registered number 480045. The information is not for use within any country or with respect to any person(s) where such use could constitute a violation of the applicable law. The information contained in this communication is intended to supplement information contained in the prospectus for this Fund and must be read in conjunction therewith. Investors should consider the investment objectives, risks, charges and expenses of these Funds carefully before investing. This and other information is contained in the Pund s prospectus. Please read the prospectus carefully before you invest or send money. For additional information and/or a copy of the Fund s prospectus, please contact the Administrator. State Street Fund Services (Ireland) Limited and State Street Custodial Services (Ireland) Limited (collectively State Street), Telephone +353 1 7768491. © 2024

+353 1 7768491. © 2024
PIMCO Europe Ltd (Company No. 2604517, 11 Baker Street, London W1U 3AH, United Kingdom) is authorised and regulated by the Financial Conduct Authority (FCA) (12 Endeavour Square, London E20 1JN) in the UK. The services provided by PIMCO Europe Ltd are not available to retail investors, who should not rely on this communication but contact their financial adviser. PIMCO Europe GmbH Hillian Branch (Company No. 192083, Seidlstr. 24-24, 80335 Munich, Germany), PIMCO Europe GmbH Hillian Branch (Company No. 192083, Seidlstr. 24-24, 80335 Munich, Germany), PIMCO Europe GmbH Hillian Branch (Company No. 192083, Seidlstr. 24-24, 80335 Munich, Germany), PIMCO Europe GmbH Hillian Branch (Company No. 192085, Corso Vittorio Emanuele II, 37/Piano 5, 20122 Milano, Italy), PIMCO Europe GmbH Irish Branch (Company No. 909462, 57B Harcourt Street Dublin D02 F721, Ireland), PIMCO Europe GmbH Totin Madrid, Spain) and PIMCO Europe GmbH French Branch (Company No. 909462, 57B Harcourt Street Dublin D02 F721, Ireland), PIMCO Europe are authorised and regulated by the German Federal Financial Supervisory Authority (BaFin) (Marie- Curie-Str. 24-28, 60439 Frankfurt am Main) in Germany in accordance with Section 15 of the German Securities Institutions Act (WpIG). The Italian Branch, IKB Branch, UK Branch and French Branch are additionally supervised by (1) Italian Branch: the Commissione Nazionale per le Società e la Borsa (CONSOB) (Giovanni Battista Martini, 3 - 00198 Rome) in accordance with Article 27 of the Italian Consolidated Financial Act; (2) Irish Branch: the Central Bank of Ireland (New Wapping Street, North Wall Quay, Dublin 1 D01 F7X3) in accordance with Regulation 43 of the European Union (Markets in Financial Ider (ISW), 743 as mended; (3) UK Branch: the Financial Conduct Authority (FCA) (12 Endeavour Square, London EV0 1JN); (4) Spanish Branch: Ithe Comision Nacional del Mercaudo de Valores (CNMV) (Edison, 4, 28006 Madrid) in accordance with hotigations stipulated in articles 168 and 203 to 2